

2. Circle all the groups of **<u>3 black keys</u>**.

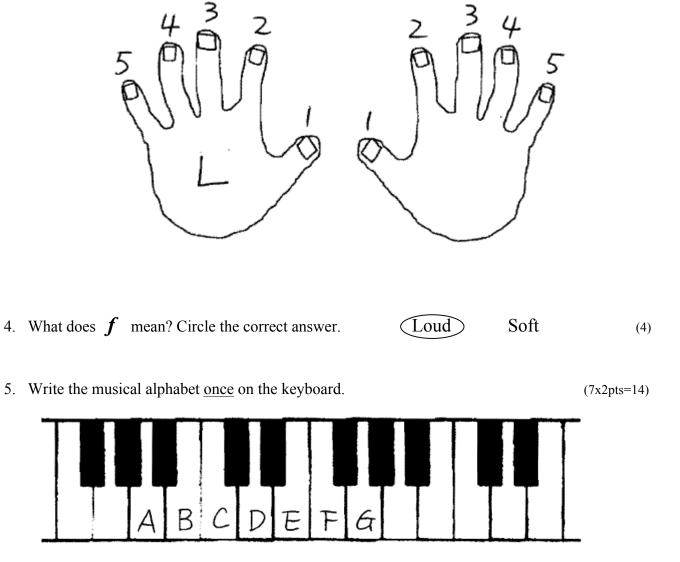
(3x6pts=18)

CSMTA Achievement Day Terms&Signs Prep A Practice 1 Piano


Page 2 of 2

(11x2pts=22)

3. Write the finger number above each finger. Mark left hand with "L."



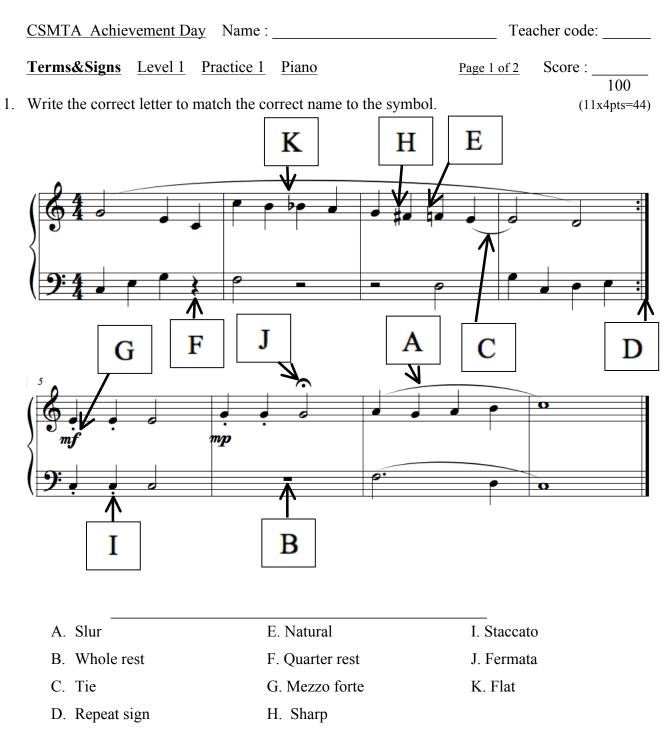
	CSMTA Achievement Day Nar	Teacher code:			
1.	Terms&SignsPrep BPracticCircle the correct answer.	<u>e 1</u> <u>Piano</u>	Page 1 of 2	Score :	
	a. 9:	treble clef	bass clef		
	4 b. 4	speed signature	time signature	_	
	c.	box	measure	_	
	d.	double bar line	repeat sign	-	
	e. 0.00	slur	tie	_	
	f.	treble clef	bass clef	-	
	g.	repeat sign	double bar	line	
	h.	staff	double bar		
	i.	(bar line)	double bar	line	




4. Fill in the blank.

(2x6pts=12)

The staff has <u>5</u> lines and <u>4</u> spaces.



2. Circle one answer in each parenthesis. (2x4pts=8)
A half step is a distance from one key to the (nearest farthest) key on the keyboard.
A whole step is (two) three) half steps.



4. Draw a bass clef.

←Correct - Two dots catch F line.

5. When two staves are connected together as shown on the right, what is it called? Circle one answer.

Double staff Grand staff

6. Write f mp p mf in the order of softest to loudest.

(4x4pts=16)

-not correct

(4)

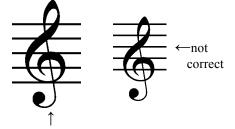
(4)

	CSMTA Achievement Day Name :			Teacher code:			
	<u>Terms&Signs</u>	Level 2	Practice 1	<u>Piano</u>	Page 1 of 2	Score : _	100
1.	Which of the two	o tempo m	arkings below	v is faster? Circle one.			(3)
	A	Indante		llegro			

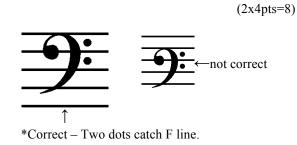
2. Match the terms with the definitions or symbols.

<u> </u>	_ phrase	A. a walking speed
<u> </u>	_ Allegro	B. a musical sentence
<u>A</u>	_ Andante	C. distance between two notes
G	_ accidentals	D. 🔨
<u>H</u>	_ triad or chord	E. speed of music
<u>_K</u>	_ dynamic signs	F. lively and quickly
<u> </u>	_ tempo	G. H b H
<u> </u>	_ interval	н. 3
<u>J</u>	legato	
<u>D</u>	_ fermata	J. play smoothly connected
<u>I</u>	staccato	K. they indicate the volume of music

3. Draw a treble clef and a bass clef.




*Correct - The swirl fits in bottom half of staff. The swirl touches the middle line and the bottom line. treble clef

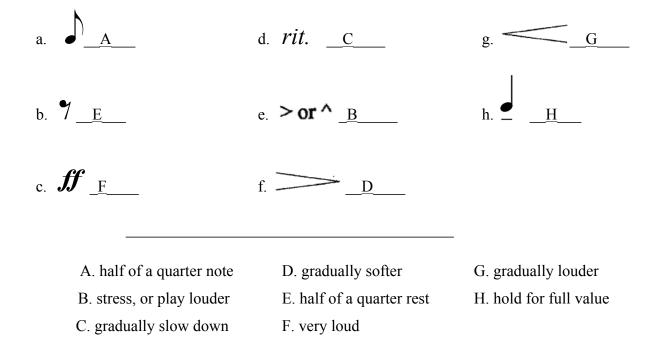


(11x3pts=33)

bass clef



5. For each sign and symbol, choose the correct meaning from below. (8x3pts=24)



	<u>CSMTA Achievement Day</u> Name :	Teacher code:
	Terms&Signs Level 3 Practice 1 Piano	<u>Page 1 of 2</u> Score :
1.	Circle the correct answer. a. \bullet is equal to (2 , 4 , 4). b. \bullet is same as (2 , 4 , 4). c. \bullet is equal to ($,,,,,,,,,,,,,,,,,,,,,,,,,,,,,,,,,,,,$	100 (4x3pts=12)
2.	Match the terms with their definitions.	(10x4pts=40)
	A. 4 consecutive notes with a pattern of whole step,	<u>H</u> 8 va
	whole step, half step	<u>I</u> major scale
	B. A chord with the root on the bottom	phrase
	C. A scale with a pattern of 'whole-half-whole-whole-	D pentascale
	half-whole-whole'	\underline{E} <i>D.C. al Fine</i>
	D. A scale with 5 notes	<u>A</u> tetrachord scale
	E. Return to the beginning, and end at <i>Fine</i>	<u>J</u> key signature
	F. Gradually softer	<u>F</u> decrescendo
	G. Musical sentence	<u>B</u> root position
	H. Play one octave higher or lower than written	<u>C</u> natural minor scale
	I. A scale with a pattern of 'whole-whole-half-whole-	
	whole-whole-half'	
	J. A group of accidentals at the beginning of each system	
3.	Circle one correct answer in each parenthesis. Each major key and its relative minor key share the same (<u>time key</u>) signature. The first note of the minor key the major key.	(2x3pts=6) ey is the (5^{th} note of


CSMTA Achievement Day Terms&Signs Level 3 Practice 1 Piano

4. Match the signs with their names.



(3)

Page 2 of 2

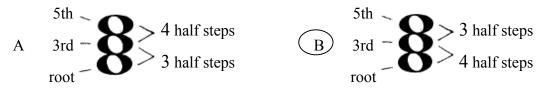



- B. upbeat E. ostinato
- C. cut time (Alla breve) F. Alberti bass
- H. dotted quarter note
- 5. Match each tempo marking with its description. (A~D 4x3pts=12, order 3 no partial points, total 15) Then write the tempo markings from slowest to fastest on the lines given.

_ <u>D</u>	Moderato	A. more lively than Moderato
<u>A</u>	Allegretto	B. walking speed
<u> </u>	Andante	C. at ease, slowly
С	Adagio	D. medium tempo



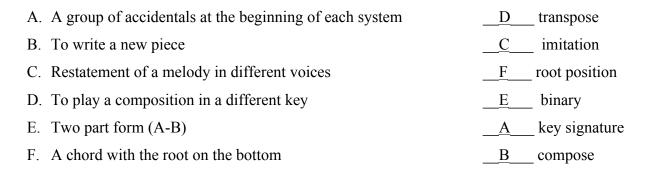
6. Which chord is the **major** chord? Circle A or B.







3. Match each term with its correct meaning, by writing the correct letter next to the term.(6x4pts=24)



	Answers – T&S PRACTICE #1 (PIANO)							
	<u>CSMT</u>	A Achievement	Day <u>Tern</u>	ns&Signs	Level 4	Practice 1	<u>Piano</u>	Page 2 of 2
4.	Draw t	he symbol and ch	noose the m symbol	eaning. meaning	Syn	bol choices		(6x3pts=18)
	a.	Sixteenth note	R	<u>A</u>		R	7	
	b.	Sixteenth rest	7	<u> </u>	Meaning	choices		
	c.	Grace note		<u> </u>	B. ar	our of these e n ornament n our of these e	ote that h	as little time value
5.	Match	each Italian word	l with its co	rrect meani	ng.			(7x4pts=28)
		Aa tempo		А	. return to	the original	tempo	
	I	Ddolce		В	. little			
	<u>I</u>	Esimile		C	. less moti	on		
	<u>I</u>	<u> </u>	a)	D	. sweetly			
	_(<u>C</u> meno mos	SO	E	. continue	in a same ma	anner	
	_(<u>G</u> coda		F	. play one	octave highe	r or lower	than written
	_ <u>I</u>	<u>3</u> poco		G	ending			
6.	Match	each tempo mark	ting with its	description	1.			(2x3pts=6)
	<u> </u>	Andantino		A. quick,	, very livel	у		
	<u>A</u>	Vivace		B. a mod	ification o	f "Andante"		
7.	Write t	he following tem	po marking	s in the ord	ler of slow	est to fastest.		(4x4pts=16)
		Vivace	Alleg	gro	Moderat	o Ada	igio	

Adagio	Moderato	Allegro		ace
slowest	←		→	fastest

	CSMTA Achievement Day	Teacher code:		
	Terms&Signs Level 5 Pra	actice 1 Piano	Page 1	<u>of 2</u> Score : 100
1.	Write the following tempo mar	kings in the order of slo	west to fastest.	(5x2pts=10)
	Allegro Pres	sto Andante	Vivace	Largo
	<u>Largo</u> <u>Andante</u> slowest ←	<u>Allegro</u>	Vivace	<u>Presto</u> →fastest
2.	Match the following terms with	n definitions.		(4x3pts=12)
	_D inversion	A. A-B-A form (three part form)	
	<u>B</u> improvise	B. making up pie	ces as you play	
	<u> </u>	2		

3. Draw a stem on every note. (3)


ternary

А

D. a chord not in root position

*When a note is on the middle line or higher, the stem goes down.

4. Write the name for the chord built on each scale degree (tonic, dominant, etc.). (13x3pts=39) Write the Roman numerals underneath.



	CSMTA Achieveme	ent Day Terms&Signs	Level 5	Practice 1	<u>Piano</u>	<u>Page 2 of 2</u>	
5.	5. Choose the definition for each tempo marking.						
	A. very fast, rap	id _	<u> B </u>	vace			
	B. quick, very li	vely	<u>A</u> Pro	esto			
	C. very broad an	d slow	_ <u>C</u> La	rgo			
 6. What is the name of a form in two parts (A-B)? <u>binary (form)</u> 7. Match the meanings of the following Italian words. (8x3pts= 						(3) (8x3pts=24)	
	<u> </u>		A. a				
	<u>H</u> con		B. gradually faster				
	poco a	росо	C. and				
	<u> </u>	e piano)	D. in a singir	ng manner			
	<u> </u>	so	E. loud follow	wed by soft			
	<u>B</u> acceler	ando	F. majestic, s	tately			


G. little by little

H. with

<u>A</u> un

<u>D</u> cantabile

	CSMTA Ach	nievement Day	Name :		Teac	cher code:
	<u>Terms&Sign</u>	<u>s</u> Level 6	Practice 1 Piano		Page 1 of 2	Score :
1.	Write this me	lody one octav	ve lower in the bass of	elef. The first note	e is given.	(2x3pts each m.=6)
2.	Match the me	eanings of the t	following words.		3	(9x4pts=36)
	<u>C</u>	con brio	A. always			
	<u> </u>	subito	B. suddenl	у		
	<u>A</u>	sempre	C. with viv	vacity		
	<u> I</u>	segue	D. sudden	emphasis, special	l stress	
	<u> </u>	con moto	E. with mo	tion		
	<u>D</u>	<i>sfz</i> (sforzando	b) F. one strir	ng, use the soft pe	edal	
	<u>H</u>	con spirito	G. played i	n a secretive, my	sterious way	
	<u> </u>	una corda	H. with sp	irit, spiritedly		
	<u> </u>	misterioso	I. follows	, continue immed	liately	



4. What is the structure of a rondo form? Choose one answer. <u>c</u> (3)
a. A-B-A b. A-A-B-B c. A-B-A-C-A-B-A d. A-B-C-A-B-C

	AIISWEIS = IQS FRACHEL #1 (FIANO)						
	CSMTA Achievement Day Ter	rms&Signs Level 6	Practice 1	Piano Page 2 of 2			
5.	Choose the correct description for	r each tempo marking.		(4x4pts=16)			
	a. Presto <u>B</u>	A. a very sl	ow tempo				
	b. Grave <u>C</u>	B. very fast	, rapid				
	c. Lento <u>A</u>	C. slow, set	rious, solemn				
	d. Larghetto <u>D</u>	D. slightly	faster than larg	0			
6.	Which musical example has the s	yncopation? Circle A o	r B.	(3)			
	 6. Which musical example has the <u>syncopation</u>? Circle A or B. No.19 from <i>First Term At The Piano</i> by Béla Bartók Image: Since Kleine Nachtmusik, K525 by Wolfgang Amadeus Mozart 						
7.	Choose the names for each symbol	ol.		(3x3pts=9)			

- f_{precess} \underline{B} \underline{A} \underline{C} <u>Choices:</u> A. roll B. trill C. glissando
- 8. Circle one correct answer in each parenthesis.

Each major key and its parallel minor key share the same

(tonic) key signature). They have the (same different) key signature.

(2x3pts=6)

	CSMTA Achiev	vement Day	Name :			Teach	er code:
	<u>Terms&Signs</u>	Level 7	Practice 1	Piano		Page 1 of 2	Score : 100
1.	Identify the follo Choose from: <u>m</u> Write the name	najor scale,	minor scal	e, whole to	ne scale, chr	omatic sca	(2x3pts=6) <u>le</u> .
	<u>);</u> ● ‡0 0	0 0 0	<mark>o ‡o ● ≸</mark> o ≢o ‡o	<mark>} 0 0 ₿0</mark>		natic scale	
2.	Write the name Write the Roma			h scale degree	e (tonic, domin	nant, etc.).	(12x3pts=36)
	6		0	8	∦8	8	
	U B	8	8		<u> </u>		Ħ
	tonic	super tonic	mediant	sub dominant	dominant	sub <u>mediant</u>	leading tone
	<u>i</u>	ii°	_III	iv	<u>V</u>	VI	vii°
3.	Match the mean	-	-		stulo of a marc	h	(8x3pts=24)

A. in the style of a march
B. playfully, in a joking manner
C. 3 strings (release soft pedal)
D. heavy, ponderous
E. singing, smooth and flowing
F. animated, with spirit
G. growing slower and slower
H. return to the beginning tempo

<u>CSMTA Achievement Day</u> <u>Terms&Signs</u> <u>Level 7</u> <u>Practice 1</u> <u>Piano</u> <u>Page 2 of 2</u>

4. For the symbol below, circle the correct way of playing, A or B.



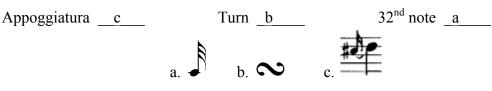
5. Are these sets of notes enharmonically the same or not? Circle YES or NO for each set.

(3x3pts=9)


(3x3pts=9)

(4)

- C sharp / C flatA sharp / A flatE flat / D sharpYESNOYESNO
- 6. Choose the correct symbols for each term.



7. Write a "<u>e natural minor scale,</u>" ascending only.(scale 3, pattern 3, total 6)Write the whole and half step pattern of the natural minor scale.•



8. How do you change a "<u>natural minor scale</u>" to a "<u>harmonic minor scale</u>"? (3)

Raise the 7th note by a half step.

Change the "<u>e natural minor scale</u>" you drew in question 7 above to a "<u>e harmonic minor</u> scale." Use whole notes.
 (3)

10 θ 0 θ Ο **₫**0

	CSMTA Achieveme	nt Day Name :			Teache	er code:
	Terms&Signs Lev	el 8 Practice 1	<u>Piano</u>	<u>P</u> :	age 1 of 2 S	core : 100
1.	What are the three typ	pes of minor scale	es?			(3x3pts=9)
	<u>natural</u>	<u>l</u>	narmonic		melodic	
2.	Write a "g melodic	minor scale," as	scending and de	scending. Use	whole notes.	(4)
		0 0	0	0 <u>)0 0</u>	0 0	0_0_
3.	Which of these two n	nusical examples	contains a "sequ	ence"? Circle	A or B.	(3)
				e from Sonata, Ho		
	B.			danse, K.15e by V		eus Mozart
4.	Write the missing Ro	man numerals.				(8x3pts=24)
		8	8	8	8	8
		<u>i iii</u>	_IV	V	<u>vi</u>	_vii°_
		<u> </u>	8	#8	8	8
		• <u>III</u>	iv		VI	_vii°_

Copyright © 2014 by Colorado State Music Teachers Association

CSMTA Achievement Day Terms&Signs Level 8 Practice 1 Piano Page 2 of 2

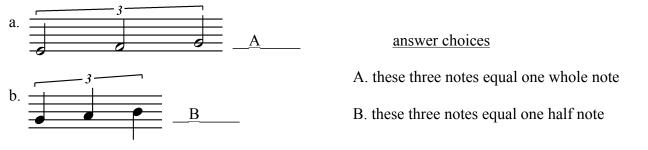
5. Circle the correct answers within the parenthesis to complete the sentences.

A melodic minor scale has an ascending and a descending portion. To make a natural minor scale into a melodic minor, raise the ($[3^{rd} \text{ and } 4^{th}]$, $(6^{th} \text{ and } 7^{th})$) notes by one half step when ascending, and lower those notes by one half step when descending.

6. Match the meanings of the following Italian words.

<u> </u>	espressivo	A. sustained, prolonged
G	leggiero	B. with special emphasis
<u> </u>	semplice	C. simply
<u> </u>	rinforzando	D. dying away
<u>H</u>	grazioso	E. brilliant, showy
E	brilliante	F. with expression, expressively
A	sostenuto	G. light, airy
D	smorzando	H. gracefully, elegantly

7. What is the value of the following triplets? Choose the answers.



8. Choose the correct description for each type of triad.

major triad(M)

augmented triad(+)

С

А D

В

(4x4pts=16)

(2x4pts=8)

- A. a major 3rd and a perfect 5th from the root diminished triad(°) B. a minor 3^{rd} and a perfect 5^{th} from the root
- minor triad(m)
 - C. similar to a minor triad, except the 5th is lowered by a half step
 - D. similar to a major triad, except the 5th note is raised by a half step

(8x4pts=32)

(4)

	<u>CSMTA Achievement Day</u> Name :	Teacher code:	
	Terms&Signs Level 9 Practice 1 Piano	<u>Page 1 of 3</u> Score : 100	
1.	Write <u>three</u> names of <u>meter type</u> in the boxes marked with \Diamond .	(11x3pts=33)	

Write <u>two</u> names of <u>beat type</u> in the boxes marked with \triangleright . Write <u>two</u> names of <u>beat type</u> in the boxes marked with \blacktriangleright . <u>Choose the words from below</u>. And fill in the boxes A~F with the names that describe the combination of beat type and meter


And fill in the boxes A~F with the names that describe the combination of beat type and meter type.

	Meter				
Beat	2 beats per measure	3 beats per measure	4 beats per measure		
	◊ duple	◊ triple	◊ quadruple		
divisible into 2 equal	A	B	c		
parts	simple	simple	simple		
▶ simple	duple	triple	quadruple		
divisible into 3 equal	D	E	F		
parts	compound	compound	compound		
▶ compound	duple	triple	quadruple		

Word choices : triple, simple, compound, duple, quadruple

Identify the beat and meter types of the song below.
 Use the letters A~F in the boxes in question 1 above to answer.

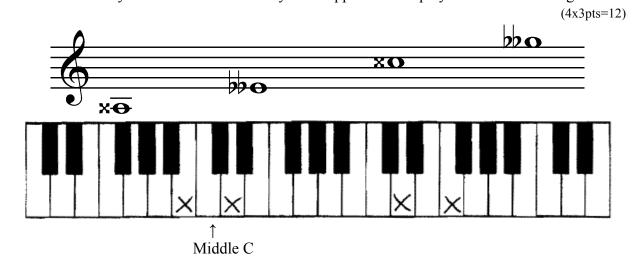
(3)



	CSMTA Achievement Day Terms&Signs Level 9 Practice 1 Piano	Page 2 of 3
4.	Define " <u>diatonic scale</u> ." <u>A scale with seven different notes.</u>	(4)
5.	Which scale is a diatonic scale? Circle A or B. A. $\begin{array}{c c} & & & \\ \hline \\ \hline$	(3)
(_
6.	Match the following signs with their names and definitions. <u>name</u> <u>definition</u> <u>name choices</u> $\begin{array}{c} \underline{b} \\ \underline{b} \\ \underline{a} \\ \underline{a} \\ \underline{d} \\ d$	(4x3pts=12)
	c. Lower a note by one whole ste	р

7. Mark X on the keyboard to show which keys are supposed to be played for the following notes.


d. Raise a note by one whole step



Copyright © 2014 by Colorado State Music Teachers Association

<u>CSMTA Achievement Day</u> <u>Terms&Signs</u> <u>Level 9</u> <u>Practice 1</u> <u>Piano</u> <u>Page 3 of 3</u>

8. Below is a A major scale with triads in each scale degree. Circle all the <u>primary</u> chords. (3)




9. Match the meanings of the following Italian words.

(9x3pts=27)

<u>H</u> non troppo	A. growing softer and slower, decreasing
attacca	B. in an energetic manner, with energy
<u> </u>	C. without
<u>B</u> energico	D. begin the next section without pause
<u> </u>	E. "robbed," elasticity of pulse
<u> </u>	F. but
<u>I</u> legatissimo	G. forcefully, with force
Acalando	H. not too much
<u> </u>	I. very smoothly and evenly

	CSM	ΓA Achievement Day	Name :	Teacl	her code:
	<u>Term</u>	s&Signs Level 10 Pra	actice 1 Piano	Page 1 of 2	Score :
1.	Choos	se the correct answers.			(4x4pts=16)
	<u>A</u>	Plagal cadence	A. It sounds like an	ending. IV→I (Amen	cadence)
	_ <u>D</u>	_Authentic Cadence	B. It sounds unexpe	cted. V→anything exc	ept I.
	<u> </u>	_Deceptive cadence	vi is most comm	on.	
	<u> </u>	_Half cadence	C. It sounds like mu	sic is still continuing.	I→V
			D. It sounds like an	ending. $V \rightarrow I$	



	CSMTA Achievement Day Ter	ms&Signs Level 10 Practice 1 Piano	Page 2 of 2
3.	What are the names of three parts	or sections of a Sonata-Allegro form?	(3x3pts=9)
	Exposition	Development Recapitulation	
	first section	middle section last section	on
4.	Define " <u>cadence</u> ."		(4)
	An ending of a phrase, section, or	movement.	
	The chord progression that provid	les resolution to a phrase.	
5.	Match the meanings of the follow	ing Italian words.	(10x3pts=30)
	<u>E</u> ben (or bene)	A. agitated, excited	
	Aagitato	B. growing slower	
	<u>B</u> allargando	C. with fire, passionately	
	<u> </u>	D. playfully, merrily	
	<u>H</u> tranquillo	E. well, good	
	IL'istesso	F. in a resolute, decided style	
	J stringendo	G. flying, light, swift	
	<u> </u>	H. tranquilly, calmly, quietly	
	giocoso	I. the same	
	<u> C con fuoco</u>	J. hastening, accelerating rapidly with a cresce	endo
6.	Match each type of seventh chord	to its definition.	(5x4pts=20)
	<u>B</u> Half-diminished 7 th (°7)	A. minor triad + minor 7^{th}	
	_E Major-minor 7 th (Mm7)	B. diminished triad + minor 7 th	
	\underline{A} Minor 7 th (m7)	C. major triad + major 7 th	
	<u>C</u> Major 7 th (M7)	D. diminished triad + diminished 7 th	
	_D Diminished 7 th (°7)	E. major triad + minor 7 th	

	CSMTA Achievement Day Name :	Teacher code:
	Terms&Signs Level 11 Practice 1 Piano	<u>Page 1 of 3</u> Score : 100
1.	Explain "monophony" and "polyphony."	(3)
	Monophony is an unaccompanied single line or melody. Polyp	hony is two or more lines or
	melodies sounding simultaneously.	
2.	For each symbol, circle the correct way of playing, A or B.	(2x3pts=6)
		B.
3.	Define "modulation."	(3)
	The shift (change) of tonal center that takes place within a sect composition).	tion or movement (within a
4.	Do the following statements describe "modulation" or not? C	Sircle YES or NO. (3x3pts=9)
	a. A piece starts in G major and ends in e minor.	YES NO
	b. The first section of a sonata starts in A major, and ends in E major.	YES NO
	c. The first movement of a symphony is in F major. The second movement is in B flat major	YES NO
5.	Define "non-chord tone."	(3)

The tone that doesn't belong to the chord.

	; <u></u>		chords and its inversion	ns. (4x3pts=
	8	— 8	0	
	root	1 st inversion	2 nd inversion	3 rd inversion
	7	6 	4	4
Fill ir	n the blanks.			(4x4pts=
The	e middle section of a S	onata-Allegro form is c	called <u>development</u> .	
The	e cadence with the prog	gression of "V \rightarrow I" is c	alled a <u>authentic</u>	_ cadence.
The	e major 7 th chord is ma	de of a major triad and	a <u>major</u> 7^{th} .	
	-	E-F-G-A-B-C-D-E' is c		
1110				
1110	I III IIII I IIII I IIIII I			
	h the meanings of the			(9x4pts=
				(9x4pts=
Mate	h the meanings of the	following words.		(9x4pts=
Mate	h the meanings of the largamente	following words. A. very	rect tempo	(9x4pts=
Matc <u>G</u> <u>I</u>	h the meanings of the largamente ritmico, ritmo	following words. A. very B. as much C. exact, corr	rect tempo ertone, with a subdued s	
Matc	h the meanings of the largamente ritmico, ritmo il tema	following words. A. very B. as much C. exact, corr	ertone, with a subdued s	
Mate G I F D	h the meanings of the largamente ritmico, ritmo il tema sotto voce	following words. A. very B. as much C. exact, corr D. in an unde	ertone, with a subdued s	
Matc	h the meanings of the largamente ritmico, ritmo il tema sotto voce marziale	following words. A. very B. as much C. exact, corr D. in an unde E. march-like	ertone, with a subdued s	
Matcl	h the meanings of the largamente ritmico, ritmo il tema sotto voce marziale assai	following words. A. very B. as much C. exact, corr D. in an unde E. march-like F. the theme	ertone, with a subdued s e roadly	
Matcl	h the meanings of the largamente ritmico, ritmo il tema sotto voce marziale assai tempo giusto	following words. A. very B. as much C. exact, corr D. in an unde E. march-like F. the theme G. largely, br	ertone, with a subdued s e roadly	

Answers – T&S PRACTICE #1 (PIANO) <u>CSMTA Achievement Day</u> <u>Terms&Signs</u> Level 11 <u>Practice 1</u> <u>Piano</u> <u>Page 3 of 3</u> 10. What does "counterpoint" ("contrapuntal") mean? (3) Two or more equally important lines sounding together.

11. Which music example has more counterpoint? Circle A or B.



(3)



CSMTA Achiev	SMTA Achievement Day		Teacher code:		:	
<u>Terms&Signs</u>	Level 12	Practice 1	<u>Piano</u>	Page 1 of 2	Score : _	
						100

1. For each non-chord tone, select the correct definition and write the letter on the line. (4x3pts=12)

<u>C</u> passing tone	_D neighboring tone
<u>A</u> appoggiatura	<u>B</u> suspension


A. A tone that is approached by a leap and left by a step.

- B. A chord tone that is suspended to the next chord, then goes down by a step.
- C. A tone that is approached by step and left by a step in the same direction.
- D. A tone that is approached by step and left by a step in opposite direction.
- 2. For the following Italian words, select the correct definition and write the letter on the line.

	C ,		(5x4pts=20)
<u>A</u>	affettuoso	A. with affection, very expressively	(
_ <u>D</u>	con sordina	B. an alternate version	
<u>B</u>	_ossia	C. as if, nearly	
<u> </u>	poi	D. with mute	
<u> </u>	quasi	E. then, thereafter	

3. Circle A or B for the correct way of playing the mordent below.

(3)



Copyright © 2014 by Colorado State Music Teachers Association

CSMTA Achievement Day Terms&Signs Level 12 Practice 1 Piano Page 2 of 2

5. For the following French words, select the correct definition and write the letter on the line.

	C ,		(8x3pts=24)
<u>D</u>	_ peu a peu	A. very	(0.00 F 20 - 1)
<u> </u>	_ mouvement (or Au Mouvt)	B. slow down (rallentando)	
<u>B</u>	_ Cédez	C. back to the original tempo (a tempo)	
F	_m.g. (main gauche)	D. little by little	
<u> </u>	_ m.d. (main droite)	E. without	
<u> </u>	sans	F. left hand	
<u>H</u>	_ dans	G. right hand	
<u>A</u>	_ très	H. with	

6. Select the correct definition for each type of modulation and write the letter on the line.

(3x4pts=12)

<u>B</u> Direct modulation

<u>A</u> Common chord modulation

A. A chord that is common to both keys is used.

B. A phrase ends in one key, and the next phrase starts in a different key.

C. A single line is used to connect the end of one key to the beginning of another.

7. What do the following German words mean? (2x4pts=8)
Dur <u>major</u> Moll <u>minor</u>
8. Are the following sentences true or false? Circle one. (3x4pts=12)
a. If a piece starts in C major and ends in F major, a modulation has occurred. True False
b. The first section of sonata form is called exposition. (True False)

c. "Tempo giusto" means "exact, correct tempo."